



ULTRA-LIGHT UPRIGHT

QUICK START GUIDE

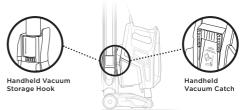
WHAT'S INSIDE

- Handheld Vacuum
- Motorized Floor Nozzle
- Onboard Storage Clip
- 12" Crevice Tool
- Dusting Brush
- Wall Mount
- Upholstery Tool

STORAGE

Option 1: Onboard Hook

For compact, convenient storage, hang the handheld vacuum on the hook on the bottom of the wand, and wrap the power cord around the cord hooks. The unit stores easily in a closet or along a wall.



Option 2: Wall Mount

Please see included instruction sheet for wall mount installation information.

MAINTENANCE

Empty the dust cup every time debris reaches the MAX fill line.

TIP: Wash filters every month to keep the suction strong.

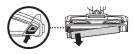


Brushroll and Soft Roller Maintenance

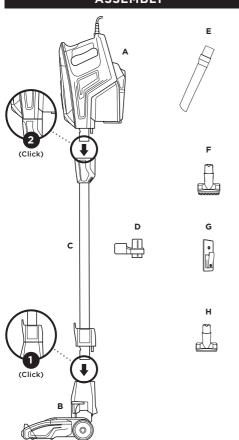
Push the release buttons and lift out the brushroll to easily remove any string, hair, or debris that may be wrapped around it by using a pair of scissors.



Remove the Soft Roller by sliding up the eject button. Remove any string, carpet fibers, or hair that may be wrapped around the Soft Roller.



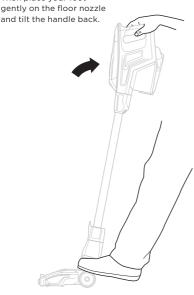
ASSEMBLY



VERSATILE FLOOR-TO-CEILING CLEANING

FLOOR CLEANING

Plug In Vacuum Then place your foot



Choose Setting

The Rocket® Ultra-Light Upright has a 2-speed power slider switch on the handle. Slide the power switch to the appropriate floor setting and start cleaning.



Setting I

Gentle on bare floors and delicate area rugs.

The brushroll spins slowly to clean bare floors and delicate area rugs.



Setting II

Deep cleans carpets by removing embedded dirt.

The brushroll spins faster to pick up debris below the surface of your carpets.



NOTE: For deep cleaning per ASTM F 608 (embedded dirt in carpet) please use Setting II, high pile carpet mode.



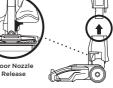
Stand the vacuum upright. Step on the foot pedal and pull the wand up to disconnect it from the

motorized floor nozzle. OR


Press the Release button on the top of the wand to disconnect it from the handheld vacuum.



Floor Nozzle



Attach desired cleaning accessory.



NOTE: Use Setting I for all above-floor accessories.

For questions or to register your product, contact us at 1-800-798-7398 or visit us online at sharkclean.com

