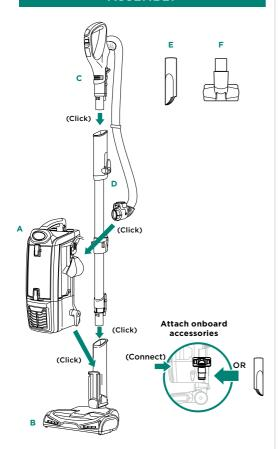


# **QUICK START GUIDE**

### WHAT'S INSIDE

- A Vacuum Pod
- Wand
- B Motorized Floor Nozzle
- Crevice Tool
- C Handle & Hose
- (a) Upholstery Tool

### **ASSEMBLY**



For additional parts and accessories, visit sharkaccessories.com

### **TIPS**





Slide hose clip into back of wand for convenience.

For quick cord access, rotate upper hook down and remove cord.



To store your vacuum, wrap cord around cord hooks.

### **MAINTENANCE**

Empty the dust cup after each use.

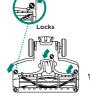


#### TIP: Wash filters every 3 months

Rinse filters with water only and allow them to air-dry completely. Tap loose dirt from foam filters as needed between washes.

**Note:** The foam filters may discolor over time This is normal.

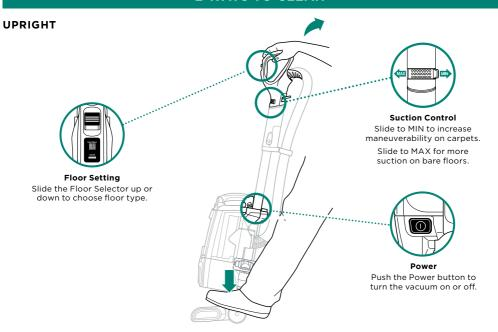


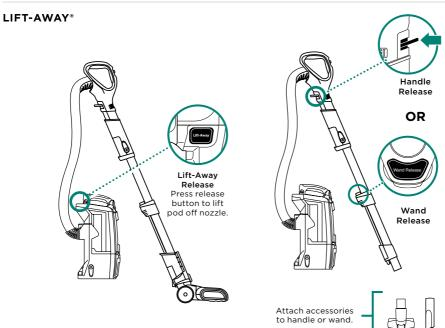






## **2 WAYS TO CLEAN**





For questions or to register your product, visit us online at sharkclean.com







