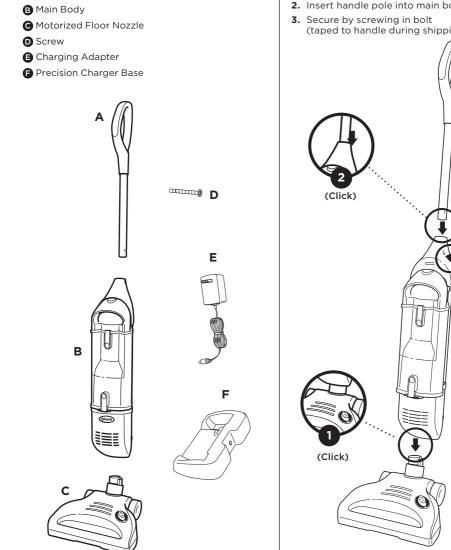
Shark. FREESTYLE CORDLESS VACUUM

QUICK START GUIDE

WHAT'S INSIDE

A Handle



IMPORTANT: For proper operation, ensure all connections are securely clicked into place.

(Screw)

ASSEMBLY

- 1. Insert vacuum body into floor nozzle.
- 2. Insert handle pole into main body.
- (taped to handle during shipping).

HOW TO CHARGE

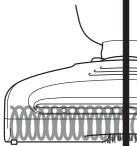


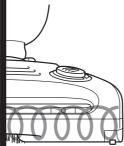
Align the arrow on the charging adapter plug with the arrow on the charger base, then insert the plug, pushing it in until it clicks into place.



Place vacuum on Precision Charger Base.

CLEANING







Press the power button once to turn on the Carpet setting. The brushroll will spin quickly in this mode for deep carpet cleaning.

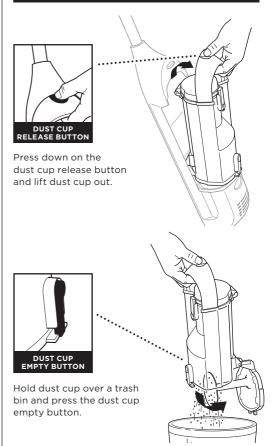


Press the power button a second time to turn on the Bare Floor setting. The brushroll will spin slowly

in this setting to vacuum the surface litter on carpet and bare floors.

Press the power button a third time to turn off the vacuum.





For questions or to register your product, visit sharkclean.com



© 2020 SharkNinja Operating LLC. SHARK is a registered trademark of SharkNinja Operating LLC. SV1100Series_QSG_REV_Mv1